




CONTROL OPTION SIMPLE, SMART AND WIRELESS



Wireless Controls

Less wires means fast, easy installation saving you time and money.

Range of Control

00 ft (30m) range with no line of sight needed for control. Simply click and go.

Compact Design

Smart design allows for Wireless Remote to be hand neld or wall mounted so it is easily hidden from sight, so as not to intrude on your space.

Simplified Wiring Installation

Greater controllability with one-touch pairing

No routing or control unit required.

Control your Heat Output

Vary your heat output for complete flexibility



ON | OFF 4-CHANNEL REMOTE CONTROLLER (GAS & ELECTRIC)

The Bromic Smart-Heat Wireless On | Off Controller can switch power supply to two separate outputs, enabling independent 'On | Off' control without even having to move from your seat.



DIMMER CONTROLLER (ELECTRIC ONLY)

The Bromic Smart-Heat Mireless
Dimmer Controller allows you
to adjust the heat from 1-100%
for perfect comfort and
complete flexibility.



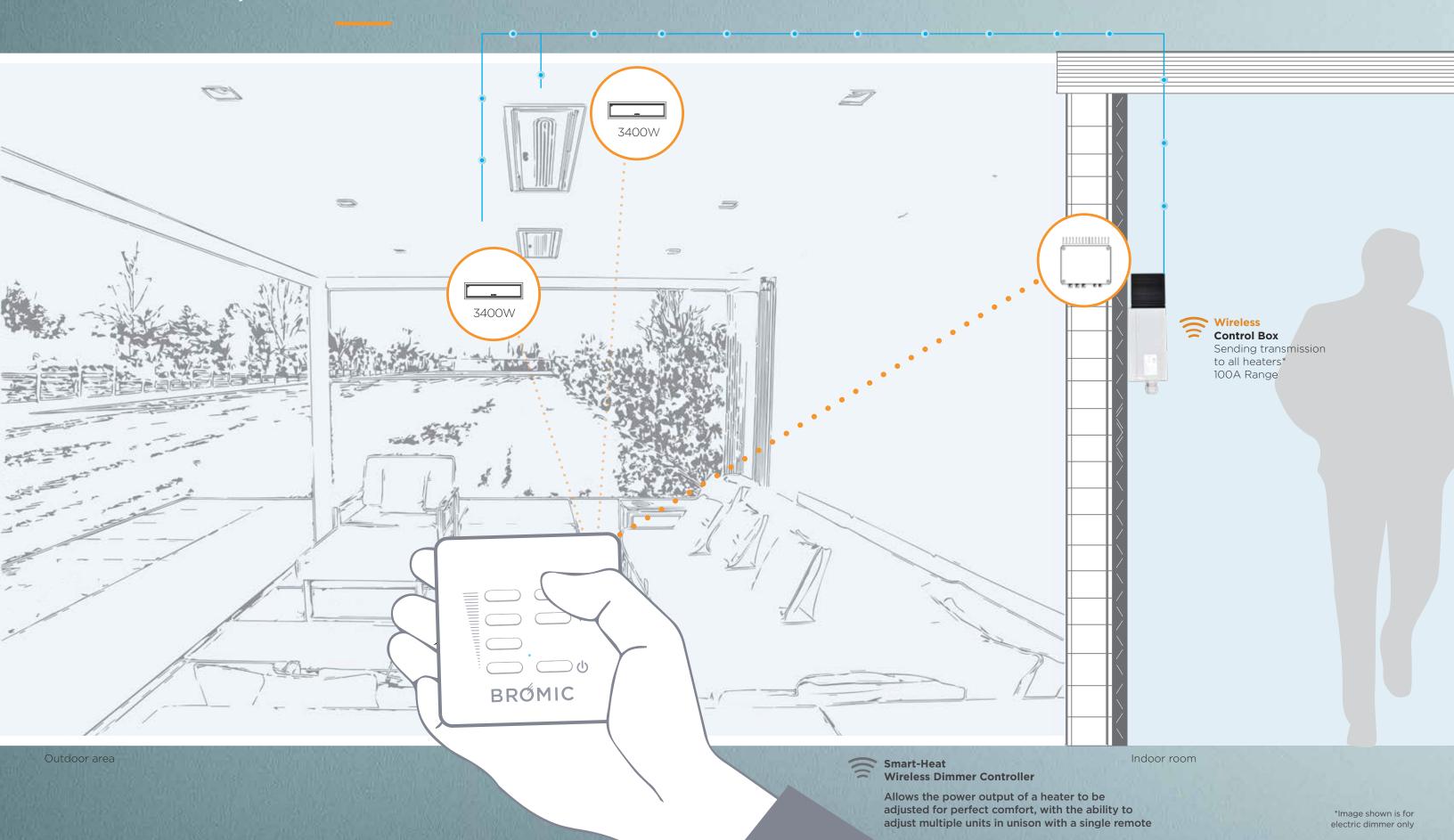
BROMIC SMART-HEAT™LINK

The Bromic Smart-Heat™ Link is compatible with some of the leading Home Automation systems, allowing you to easily control your Bromic outdoor heaters from your home automation control panel.*

Requires RS232 plugin

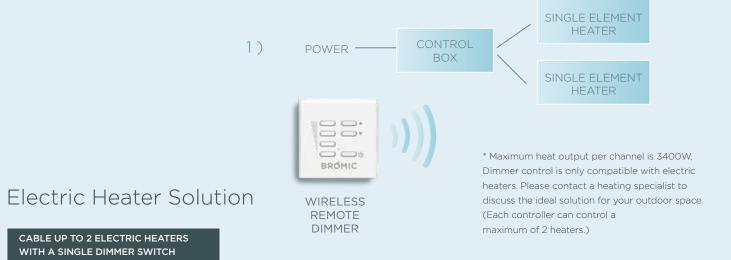


CONTROLS SIMPLE, SMART AND WIRELESS



WIRING DIAGRAMS

SET UP SOLUTIONS



INSTALLATION OPTIONS Option 1: 1 x 6000W Tungsten Option 2: 1 x 4000W Tungsten Option 3: 2 x 3400W Platinum Option 4: 2 x 3000W Tungsten

Tungsten

Platinum

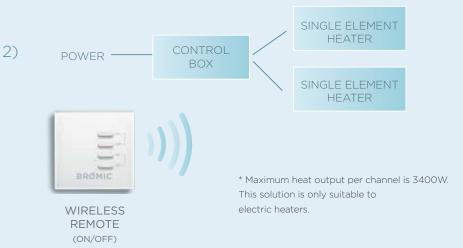
CABLE UP TO 2 ELECTRIC HEATERS

WITH A SINGLE DIMMER SWITCH

(SEE OPTIONS)

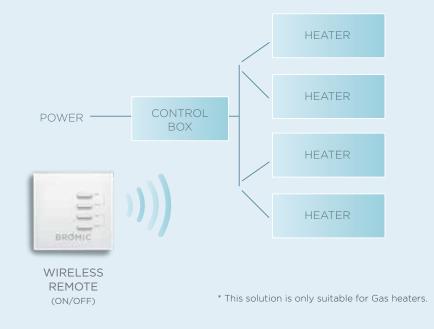
Option 5: 2 x 2000W

Option 6: 2 x 2300W



Gas Heater Solution

CONTROL UP TO 4 GAS HEATERS WITH A SINGLE ON/OFF SWITCH



ON OFF SMART-HEAT™ CONTROLLER

FOR BROMIC GAS & ELECTRIC HEATER

| MODEL NUMBER | BH3130010-1 |
|--|-----------------------------------|
| POWER SUPPLY | 110/230VAC, 31A max, Single Phase |
| MAX OUTPUT POWER CHANNEL | 3400W @ 230VAC 1500W @ 110VAC |
| FUSE PROTECTION | 32A (FWC high speed) |
| RECEPTION FREQUENCY | 916MHz |
| OPERATING TEMPERATURE RANGE | -4 to 122°F |
| MAXIMUM # OF REMOTES CONNECTED PER CONTROL BOX | 42 (84 heaters per controller) |
| DIMENSIONS | 7"x 5.5" x 3.3" |
| PROTECTION CLASS | IP54 |



DIMMER SMART-HEAT™ CONTROLLER

FOR BROMIC ELECTRIC HEATERS

| MODEL NUMBER | BH3130011-1 |
|--|--|
| POWER SUPPLY | 110/277VAC 50/60Hz (29A.max) |
| MAX OUTPUT POWER CHANNEL | 6800W @ 277VAC (25A) 6800W @ 240VAC (28.5A.) 3080W @ 110VAC (28A.) |
| FUSE PROTECTION | 32A (FWC high speed) |
| RECEPTION FREQUENCY | 916MHz |
| OPERATING TEMPERATURE RANGE | -4/86°F |
| MAXIMUM # OF REMOTES CONNECTED PER CONTROL BOX | 42 (84 heaters per controller) |
| DIMENSIONS | 9" x 7.9" x 2.95" |
| PROTECTION CLASS | IP54 |





HOME AUTOMATION

BROMIC SMART-HEAT™ LINK

| MODEL NUMBER | BH3130097 |
|----------------------------------|------------------------------|
| POWER SUPPLY | +5VDC |
| CARRIER FREQUENCY | US/CA/AU 916 MHz, EU 868 MHz |
| TRANSMISSION RANGE TO CONTROLLER | 100 feet |
| WORKING TEMPERATURE | 14°F to 131°F |



[^]Arrange all the necessary safety devices and use only materials complying with the standard of electrical installations.



02 2012

ASIA PACIFIC

Sydney NSW info@bromic.com 1300 276 642

NORTH AMERICA

Irvine California info@bromic.com 800 301 1293