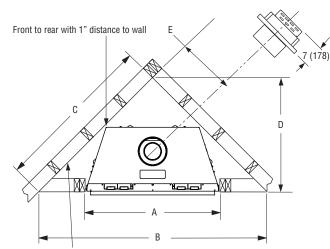
## **DRL2000 & DRL3500 SERIES**

## LINEAR DIRECT-VENT FIREPLACES



Back wall of chase

70-3/8

(1788)

45-7/8

(1165)

Framing Dimensions

45" Models

					menes (n	
Model	A	В	C	D	E	
35" Models	35-7/8	59-1/2	42-1/8	30-1/4	14-1/4	

49-3/4

(1264)

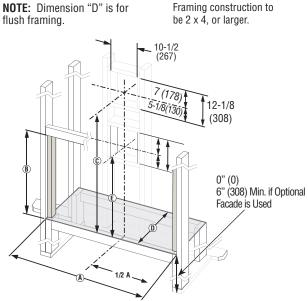
35-1/4

(895)

			hing mater	• •	<u>∫_</u>   •	
1456/611010		uuniy iniis	inny mater		nillimeters)	
A	В	C	D	E		Mo
35-7/8 (911)	59-1/2 (1511)	42-1/8 (1070)	30-1/4 (768)	14-1/4 (362)		35" N

17-1/2

(445)



Model	A *	В	C	D	E	
35" Models	35-7/8	29	42	18	31-1/2	
	(911)	(737)	(1067)	(458)	(547)	
45" Models	Models 45-7/8 29		42	18	31-1/2	
	(1165) (737)		(1067)	(458)	(547)	

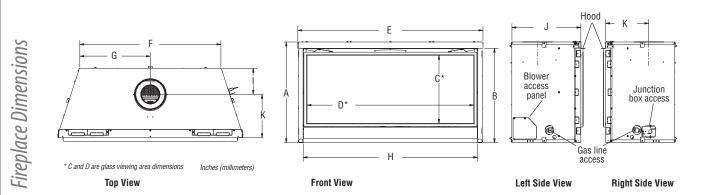
C = Height for installations with 12" section directly off unit then elbow

E = Height for installations with elbow directly off unit (see note below)

\* Minimum opening size; additional 1/8" per side is recommended.

NOTE: Framing specifications do NOT apply for flexible venting. When using flexible venting, refer to the kit requirements for framing specifications.

NOTE: It is strongly recommended to install at least 1 ft of vertical rise directly off top of unit.



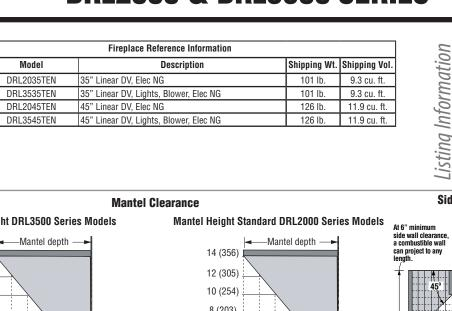
Model	A	В	C*	D*	E	F	G	Н	I	J	K
35" Models	24-3/4 (629)	23-1/4 (591)	16-3/4 (426)	31 (788)	35-1/2 (902)	24-3/4 (629)	12-3/8 (315)	32-7/8 (835)	6-1/2 (166)	17 (432)	10-5/8 (270)
45" Models	24-3/4 (629)	23-1/4 (591)	16-3/4 (426)	41 (1042)	45-1/2 (1156)	34-3/4 (883)	17-3/8 (442)	42-7/8 (1089)	6-1/2 (166)	17 (432)	10-5/8 (270)

NOTE: DIAGRAMS & ILLUSTRATIONS ARE NOT TO SCALE.

P/N 900994-01, REV. NC, 08/2019



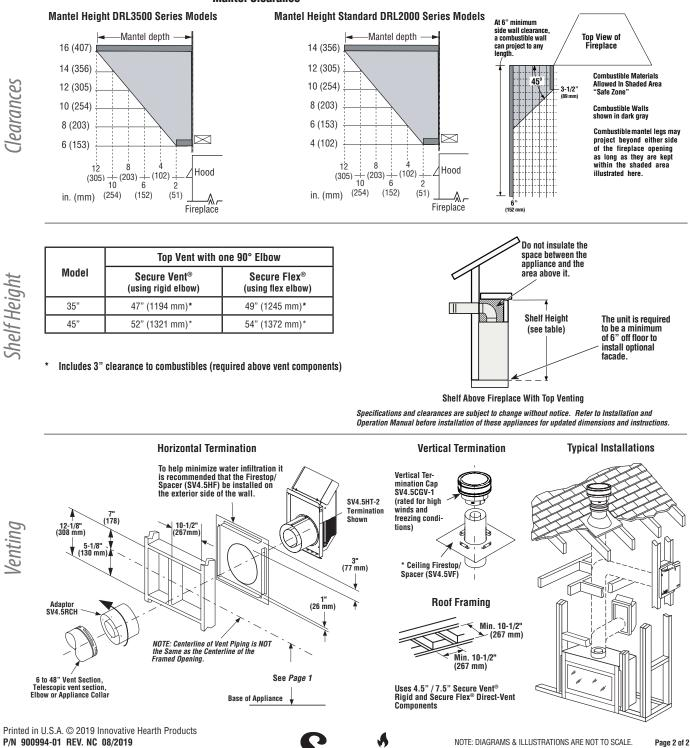
## DRL2000 & DRL3500 SERIES



C US Report No. F19-008 Listed by PFS TEC0 to - ANSI Z21.88 (in Canada, CSA-2.33), and CAW

CGA-2.17-M91 in both USA and Canada, as a vented gas fireplace heater.

## Side Wall Clearance



Product Information

Cat. No.

F4182

F4183

F4186

F4187